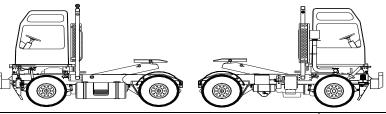
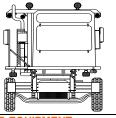
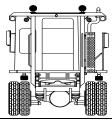
TICO ProSpotter DOT/EPA Road Tractor







FRAME AND EQUIPMENT	AIR AND TRAILER EQUIPMENT
12" x 3" Formed Structural Steel Main Frame, Reinforced to 37 lb/ft	Nylon Chassis Hoses
* 116" Wheel Base	2 - Painted Steel Air Tanks
*Rear Mud Flaps Behind Drive Axle,Quarter Fender, Wheel Tire Brush	Manual Air Tank Drain Valves w/Wet Tank Drain on Left Side Frame Rail
Holland 70,000lb Fifth Wheel	Glad-Hands, Color Coded
Fifth Wheel Setting - 5" Fwd of C/L of Rear Axle	* 3/8" Straight Rubber Air Lines
Air Release Fifth Wheel	7 Wire Trailer Light
* Left and Right Side Access to Frame	3 rd Air Tank
	3 All Tallk
* Full Width and Height Cab Protection Bar	TIDEO AND WHEELO
* Radiator Guard	TIRES AND WHEELS
Back up Alarm	11xR22.5 Tubeless Front Tires
TRW TAS 65 Low Effort Steering Gear	11xR22.5 Tubeless Rear Tires
Noise and Heat Dampening System	22.5x8.25 Std Offset Hub Piloted Wheels
FRONT AXLE AND EQUIPMENT	FUEL TANK
Arvin Meritor FF961 (12,000 lbs)	* 58 Gallon Painted Steel Stair Tread® Tank with Non-Skid on Steps
Power Steering, TRW Gear Steering	Tank Mounted on Left Side Frame Rail
16" x 5" S-Cam Brakes	
Automatic Slack Adjusters	BATTERY BOX AND BUMPER
Cast Brake Drums	Painted Steel Battery Box w/Hinged Cover ON Right Side Frame Rail
	Rubber Matting on Top and Bottom of Battery Box Interior
REAR AXLE AND EQUIPMENT	* Bolt-On Heavy Duty Bumper
Arvin Meritor RS-24-160 30,000lbs (7-17:1) Single Reduction axle	and the second s
16.5" x 7" Q-Series S-Cam Brakes	CAB AND EQUIPMENT
Automatic Slack Adjusters	Fiberglass Composite Cab with Extended Head Room
Parking Brakes on Rear Brakes	3 Upper Vista Windows- Heavy Tint
Split Brake System	
Spill Brake System	Dual Air-Bag Cab Suspension
ENGINE AND ENGINE EQUIPMENT	Electric/Hydraulic Cab Lift w/Integral Cover
ENGINE AND ENGINE EQUIPMENT	*Bolt-On Right Side Fender
Cummins ISB-07 Electronically Controlled Diesel 200 HSP	Bolt-on Right Side Mirror Stanchion
	Dual West Coast Mirrors
Maximum Vehicle Speed At Rated RPM = Under 33 MPH	0-Clearance Mirror Mount (Both sides)
Air Operated Throttle w/Integral Regulator	Bostrom Baja Air-Ride Seat
Low Oil Pressure Sensor	Left Side Seat Arm Rest - Swing Up Type
High Coolant Temperature sensor	* Dual Air-Operated Transparent Rear Doors (Poly Carbonate)
Dual Group 31, Threaded Stud, Battery	Dual Sliding Side Windows
Direct Drive Fan Hub	Fixed Rear Window
Holset 15.5 CFM Air Compressor, Turbocharged	* 16" Cushioned Grip Steering Wheel with Track Ball
Fleetguard Fuel/Water Separator	*Rubber Floor Mat with Sound and Heat Reduction Properties
Fleetguard Oil Filter	40,000 BTU Fresh Air Heater
*Radiator with Integral CAC, External Transmission Oil Cooler and	Electric Horn
Remote Surge Tank	* Heater Water Shut-Off Valves at Engine
4" Exhaust with Extended Turn-Out	TICO Proprietary Circuit Breaker Box on Lower Left Front Inside of Cab
Vertical Exhaust Mounted On Cab Protection Bar	
Vertical Exhaust Mounted On Cab Protection Bar	* Glove Box on Right Side of Inside of Cab
* Filter Minder Marrated At Trube	2 Speed Electric Windshield Wipers with Pantograph Style Arms with Washer
* Filter-Minder Mounted At Turbo	Air Pressure Gauge Mounted in Dash
*Heavy Duty Exhaust System Protection	Hour Meter- Dash Mounted
Alternator- 100 Amp	Keyed Ignition Mounted on Steering Column
TRANSMISSION AND DRIVELINE	Flood Lights Mounted on Cab Protection Bar Facing Rearward
Allison 3000, RDS 6-Speed Forward, 1-Speed Reverse	Spot Light Mounted On top of Cab Protection Bar Facing Side
1710 Series Driveline and U-Joints	Speedometer
Power Take Off (PTO) Mounted on Right Side of Transmission	Fuel Gauge
Aluminum Flywheel Housing	Turn Signals
Severe Service Flywheel/Transmission Mounts	ICC Clearance Lights
External Transmission Oil Filter	Tail lights
Lever Shifter	Headlights with High Beam
Synthetic Oil/ 4 Year Warranty	Fuel Gauge in Dash
, , , , , , , , , , , , , , , , , , , ,	Coolant Temperature Gauge In Dash
HYDRAULIC SYSTEM AND EQUIPMENT	Oil Pressure In Dash
* PTO Mounted 15 GPM Hydraulic Pump (Wet Spline)	
5" Power Up and Down Lift Cylinders	PAINT
Engine Mounted 8 GPM Hydraulic Pump for Steering System	Cab Paint – White
* Heavy Duty Boom	Wheels -White
Hydraulic Tank with Vented Cap (In Tank Filter)	Frame- Black with Zinc Primer
* Isolation Ball Valves on Hydraulic Tank	* December the control of the Contro
Cable Controlled 5 th Wheel Raise and Lower	* Denotes those specifications which TICO provides as standard while
	other manufacturers do not offer or offer as an option.